#### Lutron energy-saving products



## **Quick Install Energy Solutions** Featuring Energi TriPak<sub>®</sub>

Hong Kong Edition



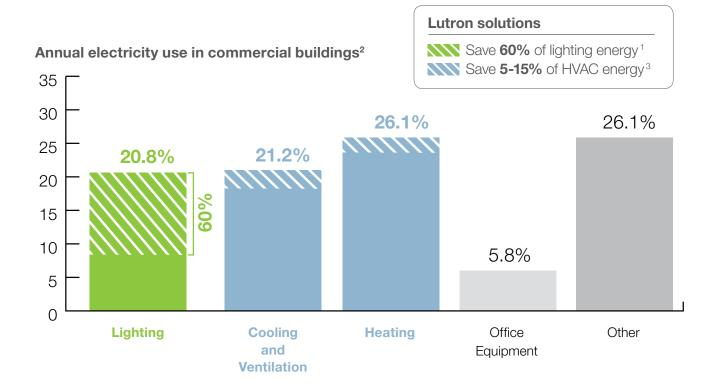
NEW.



## Energi TriPak®

Energi TriPak is a family of wireless energy-saving products featuring Radio Powr Savr™ sensors, Pico⊚ controls and PowPak⊚ load controllers. These components, when combined:

- save up to 60%<sup>1</sup> of lighting electricity usage
- increase occupant comfort and productivity
- control virtually all loads
- reduce installation and programming costs



Lighting typically accounts for 20.8% of electricity usage in new construction and retrofit commercial applications, which include spaces such as classrooms and offices. These applications benefit from Energi TriPak energy savings through strategies like automatic occupancy/vacancy sensing and daylight harvesting.

Studies show that proper lighting is beneficial to space occupants. By providing task-appropriate lighting and individual lighting control, Energi TriPak improves comfort and occupant satisfaction, resulting in increased productivity.<sup>4</sup>

Energi TriPak requires no additional wiring. The components communicate wirelessly via Lutron's reliable Clear Connect® Radio Frequency (RF) technology. In addition, simple button press programming eliminates the need for factory commissioning.

Sources located on back cover.

### Energi TriPak design and application guide

- 02 What is Energi TriPak?
- **03** Benefits and energy-saving control strategies

#### **Applications**

- 04 Public bathroom application
- 06 Private office application
- **08** Conference room application
- **10** Classroom application
- 12 How to design a system

#### Energi TriPak components

- 14 PowPake relay module
- 15 PowPak dimming module with EcoSystem®
- 16 PowPak Stairwell Fixture
- 17 EcoSystem H-Series ballast
- **18** EcoSystem 5-Series LED driver
- 19 PowPak contact closure output module
- 20 Radio Powr Savrm wireless occupancy/vacancy sensors
- 21 Radio Powr Savr wireless daylight sensor
- 22 Pico® wireless controls

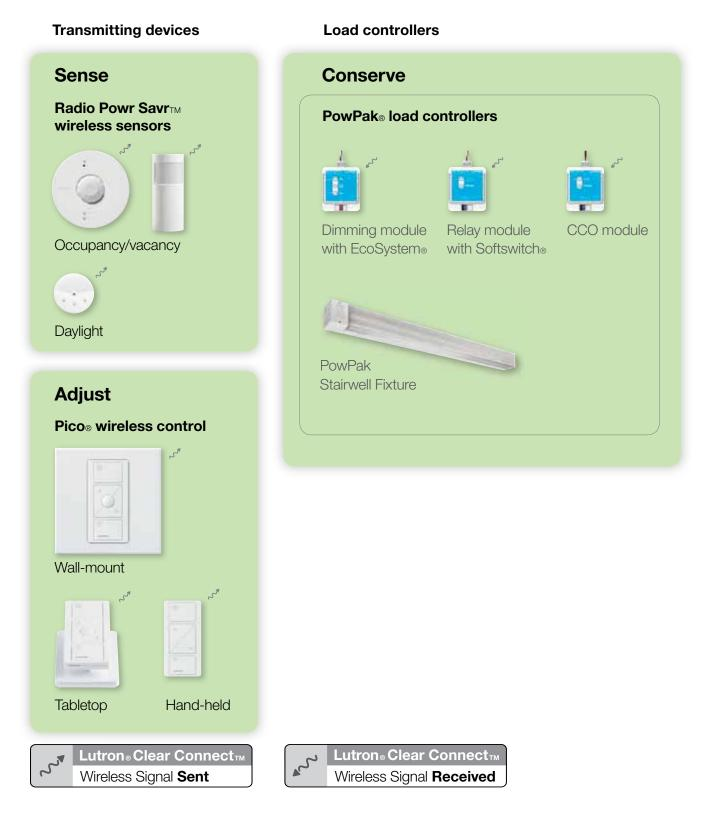
#### How it works

- 23 Concept drawings
- 28 Energi TriPak How it works
- **30** Sensor coverage diagrams
- 32 Ordering information

## Energi TriPak.

### What is Energi TriPak?

Energi TriPak consists of transmitting devices that send out radio frequency (RF) commands to the load controllers. The load controllers receive the RF command and perform the appropriate action based on the information received.



### Benefits and energy-saving control strategies

#### Ease of installation and programming

- All points of control are wireless for simple installation with no new wiring
- Simple button programming procedures for all devices

#### **Cost-effective**

- Contractor programmable
- Overall labour and cabling costs reduced due to wireless communication – no additional wiring

#### Save energy and money

Simply incorporate the following energy-saving control strategies:

		Potential saving
	Occupancy/vacancy sensing	20–60% Lighting
	turns lights on when occupants are in a space	
Occupied: On Vacant: Off	and off or dimmed when they vacate the space.	
	Daylight harvesting	25–60% Lighting
	dims electric lights when daylight	
Full On Dim	is available to light the space.	
80%	High-end trim	10-30% Lighting
	sets the maximum light level based on customer	
Max: 100% Max: 80%	requirements in each space.	
	Personal dimming control	10–20% Lighting
	gives occupants the ability	
Full On Dim	to set the light level.	
	Plug load control	15-50% <sup>5</sup>
	automatically turns off loads after	Non-Electronic
Appliance On Appliance Off	occupants leave a space.	
	HVAC integration	5-15% <sup>6</sup>
	controls heating, ventilation and air conditioning	HVAC
	systems through contact closure.	

<sup>1</sup>Source: VonNieda B, Maniccia D, & Tweed A. 2000. An analysis of the energy and cost savings potential of occupancy sensors for

commercial lighting systems. Proceedings of the Illuminating Engineering Society. Paper #43.

<sup>2</sup>Source: Reinhart CF. 2002. Effects of interior design on the daylight availability in open plan offices. Study of the American Commission

for an Energy Efficient Environment (ACE) Conference Proceedings. To achieve maximum lighting savings, automated shades are utilized.

<sup>3</sup>Source: Williams A, et al. 2012. Lighting Controls in Commercial Buildings. Leukos. 8(3) pg 161-180.

<sup>4</sup>Source: Galasiu AD, et al. 2007. Energy saving lighting control systems for open-plan offices: A field study. Leukos. 4(1) pg 7-29.

<sup>5</sup>Source: Ecos. 2011. Commercial office plug load savings assessment. California Energy Commission PIER Program.

<sup>6</sup>Source: Lutron study based on reduction in heating (base 60°F) and cooling (base 55°F) degree days with a 2°F thermostat setback

and 60% space un-occupancy. EnergyPlus modeling simulations were conducted and predicted similar savings.

## Energi TriPak<sub>®</sub> application — Public bathroom

In public spaces, such as bathrooms, lighting is often on even when the space is unoccupied. Automatic lighting control with occupancy sensing is an ideal energy-saving lighting solution.

### Energy-saving strategies

Occupancy sensing

### Potential energy savings:

# 20-60%

	2
4	
0	
0	
1	

Radio Powr Savr → ceiling-mount occupancy/vacancy sensor communicates with load controllers to turn lights on or off based on occupancy






Lutron₀ Clear Connect™ Wireless Signal **Received** 



#### **PowPak® relay module with Softswitch®** switches loads in response to wireless sensors and controls (mounted in ceiling)



## Energi TriPak<sub>®</sub> application — Private office

For a private office application, personal control of light levels is of utmost importance. Independent research indicates that occupants are up to 15% more productive when they can tailor the lighting to their needs.\*

\* Light Consortium. Research Study on the Effects of Lighting on Office Workers. http://www.lightright.org.research/index.htm

### Energy-saving strategies

Personal control Occupancy/vacancy sensing Daylight harvesting High-end trim

### Potential energy savings:

60%

~	Lutron <sub>®</sub> Clear Connect <sub>™</sub>
2	Wireless Signal Sent
~	Lutron <sub>®</sub> Clear Connect™

Wireless Signal Received



#### Radio Powr Savrm daylight sensor

communicates with load controllers to dim or turn lights on or off based on amount of daylight available





EcoSystem® H-Series digital ballast combines superior 1% dimming performance and Lutron reliability




## Radio Powr Savr ceiling-mount occupancy/vacancy sensor

communicates with load controllers to dim or turn lights on or off based on occupancy



## PowPak<sub>®</sub> dimming module with Ecosystem

dims lighting loads in response to wireless sensors and controls (mounted in ceiling)







#### Pico<sub>®</sub> wireless controls

manually control loads with wireless controls that can be placed on the wall or tabletop

## Energi TriPak<sub>®</sub> application — Conference room

A conference room must accommodate a wide range of activities and users. The lighting control must be able adapt to each of the scenarios while being simple and easy to use.

### Energy-saving strategies

Personal control Occupancy/vacancy sensing Daylight harvesting High-end trim

### Potential energy savings:

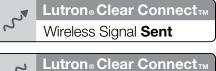
60%



## PowPak<sub>®</sub> dimming module with Ecosystem

dims lighting loads in response to wireless sensors and controls (mounted in ceiling)





Lutron₀ Clear Connect™ Wireless Signal Received



EcoSystem<sub>®</sub> 5-Series LED driver combines guaranteed performance with smooth, flicker-free dimming to 5%




#### Radio Powr Savr™ daylight sensor communicates with load controllers to dim or turn lights on or off based on amount of daylight available



#### Radio Powr Savr corner-mount occupancy/vacancy sensor

communicates with load controllers to dim or turn lights on or off based on occupancy



## Pico⊛ wireless control

manually control loads with wireless controls that can be placed on the wall or tabletop



### EcoSystem H-Series digital ballast

combines superior 1% dimming performance and Lutron reliability

## Energi TriPak<sub>®</sub> application — Classroom

A best-practice classroom combines energy efficiency with a high quality learning environment. Classroom lighting plays a particularly critical role because of the direct relationship between good lighting and student performance.\*

\* Phillips, R. W. (1997). Educational Facility Age and the Academic Achievement of Upper Elementary School Students. Unpublished Doctoral Dissertation. University of Georgia.

### Energy-saving strategies

Personal control Occupancy/vacancy sensing Daylight harvesting High-end trim

### Potential energy savings:

60%

	Lutron <sub>®</sub> Clear Connect <sub>™</sub>
2	Wireless Signal Sent
_	
2	Lutron <sub>®</sub> Clear Connect™
~	Wireless Signal Received



## PowPak<sub>®</sub> dimming module with EcoSystem<sub>®</sub>

dims lighting loads in response to wireless sensors and controls (mounted in ceiling)





Pico® wireless controls manually control loads with wireless controls that can be placed on the wall or tabletop



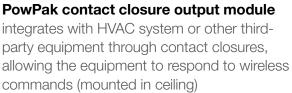
EcoSystem<sub>®</sub> H-Series digital ballast combines superior 1% dimming performance and Lutron reliability



Radio Powr Savr<sup>TM</sup> daylight sensor communicates with load controllers to dim or turn lights on or off based on amount of daylight available







## Radio Powr Savr corner mount occupancy/vacancy sensor

~~~

communicates with load controllers to dim or turn lights on or off based on occupancy

## Energi TriPak<sub>®</sub> — How to design a system

### Define your space

The appropriate control solution is defined by the needs of the space and its occupants. Use the following steps to plan and design an ideal energy-saving solution.



When switching is desired –

Select the control(s) required based on style and load capacity .....pgs. 14-16

#### When dimming is preferred -



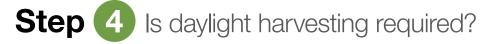
**Step 2** Is third-party equipment integration required?

Select the PowPak contact closure output module ..... pg. 19



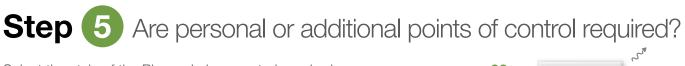






Select the Radio Powr Savr daylight sensor.....pg. 21





Select the style of the Pico® wireless control required......pg. 22



## Energi TriPak<sub>®</sub> — How to design a system

## Step 1a Overhead light control selection

### PowPak® relay module

**Design statement:** The PowPak relay model is designed for spaces where local control is not currently available, but is required.



#### PowPak relay module dimensions

W: 72 mm H: 87 mm

D: 32 mm

#### Features

- 5 A or 16 A general purpose switch
- Receives input from up to 9 Pico<sub>®</sub> wireless controls, 6 Radio Powr Savr™ occupancy/vacancy sensors, and 1 Radio Powr Savr daylight sensor via Lutron reliable Clear Connect™ RF technology
- Model available with a dry contact closure output for integration with 3rd party equipment; contact closure output provides occupancy status
- 220-240 V~ input

#### **Benefits**

- Save energy with the addition of occupancy sensing, daylight harvesting and personal control without the need for additional wires
- Button press programming to associate the module with the Radio Powr Savr sensors and Pico wireless controls

#### Mounting

Mounts through 20 mm knockout on electrical boxes

#### Models

RMQ-5R-DV-B – 5 A general purpose switch
RMQ-16R-DV-B – 16 A general purpose switch
RMQ-5RCC01-DV-B – 5 A general purpose switch
with (1) contact closure output
RMQ-16RCC01-DV-B – 16 A general purpose switch
with (1) contact closure output

Lutron₀ Clear Connect™ Wireless Signal Received

### PowPak<sub>®</sub> dimming module with EcoSystem<sub>®</sub>

**Design statement:** Specify the PowPak dimming module with EcoSystem for the application that requires dimming of fluorescent and LED fixtures and simple reconfiguration of lighting zones.



## PowPak dimming module with EcoSystem dimensions

- W: 72 mm
- H: 87 mm
- D: 32 mm

#### Features

- Controls up to 32 EcoSystem H-Series ballasts, Hi-lume
   A-Series LED drivers and/or EcoSystem 5-Series LED drivers
- Receives input from up to 9 Pico wireless controls, 6 Radio Powr Savr occupancy/vacancy sensors, and 1 Radio Powr Savr daylight sensor via Lutron reliable Clear Connect RF technology
- Lutron EcoSystem technology facilitates individual ballasts addressing, connection of multiple control devices, and control of ballasts individually or in groups
- 220-240 V~ input

#### Benefits

- Facilitates simple reconfiguration of the space without having to move a single wire
- Dimming saves money and energy—for every percentage reduction in lighting levels, there is a nearly equal reduction in the energy usage of the dimmed light source
- Additional savings can be achieved through high-end trim, occupancy sensing, daylight harvesting and personal control without the need for additional wires
- Button press programming means no commissioning required

#### Mounting

Mounts through 20mm knockout on electrical boxes

#### Models

**RMQ-EC032-DV-B** – controls up to 32 EcoSystem H-Series ballasts, Hi-lume A-Series LED drivers and/or EcoSystem 5-Series driver

For more information on ballasts and LED drivers, please contact the local Lutron office.

Lutron₀Clear Connect™ Wireless Signal **Received** 

## Energi TriPak<sub>®</sub> — How to design a system

### PowPak Stairwell Fixture

**Design statement:** Specify a PowPak Stairwell Fixture for significant energy savings in stairwells.



#### Stairwell fixture

- W: 1299 mm
- H: 111 mm
- D: 98 mm

#### Features

- 1 or 2 lamp T5-HE or T5-HO
- 220-240 V~ input voltage
- · Ceiling or surface mount
- Field adjustable unoccupied light level (1%-50%) and occupied light level (40%-100%)

#### **Benefits**

- · Ability to save over 80% of lighting energy usage
- Group multiple fixtures to a single occupancy sensor and/or multiple occupancy sensors to a single fixture
- Wireless sensors allow for sensor mounting in locations for best coverage with no additional wiring
- Quick return on investment

#### Mounting

· Ceiling or wall surface mount

#### Models

FXSW12814HDU51Q – 1 lamp, T5 28W stairwell fixture
FXSW22814HDU51Q – 2 lamp, T5 28W stairwell fixture
FXSW15414HDU51Q – 1 lamp, T5 54W stairwell fixture
FXSW25414HDU51Q – 2 lamp, T5 54W stairwell fixture

Lutron₀ Clear Connect™ Wireless Signal **Received** 

16 Lutron

## Step 1 Ballast/LED driver selection

### EcoSystem<sub>®</sub> H-Series Ballast

**Design statement:** Utilise EcoSystem H-Series ballasts when using the PowPak® dimming module with EcoSystem to continuously dim fluorescent lamps to 1%.



## EcoSystem H-Series ballast dimensions

- W: 30 mm
- H: 25 mm
- L: 359 mm

#### Features

- Continuous, flicker-free dimming from 100% to 1% for T5 and T5HO lamps
- Guaranteed performance with all EcoSystem controls
- Programmed rapid-start design preheats lamp cathodes ensures full-rated lamp life while dimming and cycling
- Lamps turn on to any dimmed level without going to full brightness
- Operates at 220 240 VAC, 50/60 Hz (CE marked)

#### **Benefits**

- With models available for T5, and T5HO, use EcoSystem H-Series ballasts throughout any space
- Digitally configured zones can be changed without re-wiring
- Responds to the Radio Powr Savr wireless daylight and occupancy/vacancy sensors, and Pico wireless controls
- 100% performance tested and burned in at factory

#### Models

**EHDT514ME110** – T5, 14W, 1-lamp, 220-240V, 1.0 BF **EHDT514ME210** – T5, 14W, 2-lamp, 220-240V, 1.0 BF **EHDT521ME110** – T5, 21W, 1-lamp, 220-240V, 1.0 BF **EHDT521ME210** – T5, 21W, 2-lamp, 220-240V, 1.0 BF **EHDT524ME210** – T5HO, 24W, 1-lamp, 220-240V, 1.0 BF **EHDT528ME110** – T5, 28W, 1-lamp, 220-240V, 1.0 BF **EHDT528ME210** – T5, 28W, 2-lamp, 220-240V, 1.0 BF **EHDT528ME210** – T5HO, 39W, 2-lamp, 220-240V, 1.0 BF **EHDT539ME210** – T5HO, 39W, 2-lamp, 220-240V, 1.0 BF **EHDT539ME210** – T5HO, 39W, 2-lamp, 220-240V, 1.0 BF **EHDT554ME110** – T5HO, 54W, 1-lamp, 220-240V, 1.0 BF **EHDT554ME110** – T5HO, 54W, 1-lamp, 220-240V, 1.0 BF

## Energi TriPak<sub>®</sub> — How to design a system

### EcoSystem<sub>®</sub> 5-Series LED driver

**Design statement:** Utilise EcoSystem 5-Series LED drivers when using the PowPak® dimming module with EcoSystem for continuous, flicker-free dimming of LEDs to 5%.



### EcoSystem 5-Series LED driver dimensions

- W: 54 mm
- H: 31 mm
- L: 215 mm

| Hi-lume. A-Series               | LSDA4U1UKN-2V240<br>Ver. 120 - 207 V- Inset: 24 V<br>Rox 5/35 - 041 A Sout: 147 A Mar<br>Per, 48.4 W Mar<br>Roy, 81 - 160 Ver. |          |
|---------------------------------|--------------------------------------------------------------------------------------------------------------------------------|----------|
| Normally sold if and is special |                                                                                                                                | ۱.,      |
| di i                            | ······································                                                                                         |          |
| Call Schutter and ALED States   |                                                                                                                                | 10       |
|                                 | C straige C                                                                                                                    | _        |
|                                 | Land August California                                                                                                         | 10234966 |

#### Hi-lume A-Series LED driver dimensions (Case type K)

- W: 76 mm
- H: 25 mm
- L: 124 mm



## Hi-lume A-Series LED driver dimensions (Case type M)

- W: 30 mm
- H: 25 mm
- L: 362 mm

#### Features – EcoSystem 5-Series LED driver

- Continuous, flicker-free constant current dimming from 100% to 5%
- Supports all standard current levels (up to 35 Watts)
- Guaranteed performance with all EcoSystem controls
- · Independently mounted driver
- Lamps turn on to any dimmed level without going to full brightness
- · Operates at 220 240 VAC, 50/60 Hz (CE and ENEC marked)

#### Features – Hi-lume A-series LED driver

- Continuous, flicker-free dimming from 100% to 1%
- Supports a wide range of current and voltage levels (up to 53W)
- Guaranteed performance with all EcoSystem controls
- Lamps turn on to any dimmed level without going to full brightness
- · Operates at 120-277 VAC, 50/60 Hz (UL recognized)

#### **Benefits**

- Works with the most common LED fittings (downlights, coves, base lighting, etc)
- Digitally configured zones can be changed without re-wiring
- Works with the Radio Powr Savr™ wireless daylight and occupancy/vacancy sensors, and Pico® wireless control through the PowPak EcoSystem
- Rated lifetime of 50,000 hours
- 100% performance tested and burned in at factory
- Patented thermal foldback mechanism protects the driver
- · Automatic device replacement

#### Models

For the latest information, availability, and model numbers, please contact the local Lutron office.

## Step 2 Third-party integration control selection

### PowPak® contact closure output module

**Design statement:** A PowPak CCO module is designed for spaces where integration with third-party equipment through contact closures is desired.



PowPak contact closure output module dimensions

W: 72 mm H: 87 mm

D: 32 mm

#### Features

- Single dry contact closure device
- Receives input from up to 9 Pico® wireless controls,
   6 Radio Powr Savr™ occupancy/vacancy sensors, and
   1 Radio Powr Savr daylight sensor via Lutron reliable
   Clear Connect® RF technology
- Voltage: 24 V AC/DC
- Maximum load of 1 A @ 24 VAC or 0.5 A @ 24 VDC; no minimum load required

#### **Benefits**

 Button press programming to associate the module with the Radio Powr Savr sensors and Pico wireless controls

#### Mounting

Mounts through 20mm knockout on electrical boxes

#### Models

RMQ-CC01-24-B – One contact closure output

Lutron₀Clear Connect™ Wireless Signal **Received** 

Lutron 19

## Energi TriPak<sub>®</sub> — How to design a system

## Step 3 Occupancy/vacancy sensor selection

### Radio Powr Savrm wireless occupancy/vacancy sensors

**Design statement:** Specify a wireless occupancy/vacancy sensor to turn lights on and/or off based on the space occupancy.



#### Radio Powr Savr wireless ceiling mount occupancy/vacancy sensor dimensions

W: 102 mmH: 102 mmD: 33 mm



Radio Powr Savr wireless wall/corner mount occupancy/vacancy sensor dimensions

- W: 46mm
- H: 110mm
- D: 34mm



#### Features

- Available in ceiling-mount, wall-mount, corner-mount and hallway options
- Lutron® XCT signal processing technology greatly enhances the performance of PIR sensors, enabling them to "see" fine motions
- Utilises Lutron reliable Clear Connect<sub>®</sub> RF technology to communicate wirelessly with wireless load controllers
- RF range: 9 m through walls
- 10-year battery life design

#### **Benefits**

- · Front-accessible buttons make setup easy
- Sensors have simple test modes to verify ideal locations
   during installation

#### Models

| Ceiling-mount                                       |
|-----------------------------------------------------|
| LRF7-OCRB-P-WH-occupancy/vacancy sensor             |
| Wall-mount                                          |
| LRF7-OWLB-P-WH-occupancy/vacancy sensor             |
| Corner-mount                                        |
| LRF7-OKLB-P-WH—occupancy/vacancy sensor             |
| Hallway                                             |
| LRF7-OHLB-P-WH—occupancy/vacancy sensor             |
| Accessories                                         |
| L-CMDPIRKIT—ceiling-mount sensor lens masking kit   |
| L-CRMK-WH—ceiling-mount sensor recess-mounting      |
| bracket                                             |
| WGOMNI-CPN3688—wire guard for ceiling-mount sensor  |
| WGWS-CPN3688—wire guard for wall-mount and          |
| hallway sensors                                     |
| STI-9618-CPN3688—wire guard for corner-mount sensor |

## **Step** 4 Daylight sensor selection

### Radio Powr Savr wireless daylight sensor

**Design statement:** Specify a wireless daylight sensor to dim or switch zones of light in response to available daylight.



## Radio Powr Savr wireless daylight sensor dimensions

- W: 41 mm
- H: 41 mm
- D: 17 mm

~~~

#### Features

- Utilises Lutron reliable Clear Connect RF technology to communicate wirelessly with wireless load controllers (remote-mount modules); a load controller can communicate with only one daylight sensor
- RF range: 9 m through walls
- Features Lutron reliable proportional daylight open loop control
- Has a light range (0-100,000 lux) and a photopic response matches human eye
- Designed to give a linear response to changes in viewed
   light level
- One sensor is capable of switching and continuous dimming of multiple zones
- 10-year battery life

#### Benefits

- Simple calibration
- Multiple ceiling-mount methods available for different ceiling materials
- Front accessible test buttons make setup easy

#### Models

LRF7-DCRB-WH - daylight sensor

Lutron<sub>®</sub> Clear Connect<sup>™</sup> Wireless Signal **Sent** 

## Energi TriPak<sub>®</sub> — How to design a system

## Step 5 Wireless control selection

### Pico® wireless controls

• د

**Design statement:** Use a Pico wireless control anywhere in the space to control loads with a touch of a button.

#### Handheld



#### Pico wireless control dimensions

- W: 66 mm
- H: 33 mm
- D: 8 mm

#### Tabletop



Single pedestal

Dual pedestal

#### Wall-mount





Single gang Dual gang faceplate faceplate

Lutron₀ Clear Connect™ Wireless Signal Sent

#### Features

- Utilises Lutron® reliable Clear Connect® RF technology to communicate wirelessly with wireless load controllers
- RF range: 9 m through wall
- Available in multiple button configurations with options for preset and raise/lower buttons
- 10-year battery life

#### **Benefits**

- Easily add a new and/or additional point of control without the need for new wires
- Easy configuration for use as a handheld control, wall-mount control, or table top control with use of the optional pedestal

#### Models

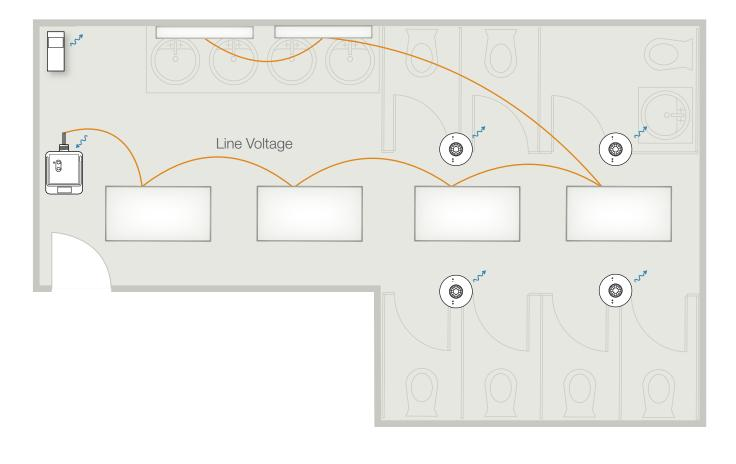
Pico wireless controls PQ-2B-MXX-L01 – 2-button PQ-2BRL-MXX-L01 – 2-button with Raise/Lower PQ-3B-MXX-L01 – 3-button PQ-3BRL-MXX-L01 – 3-button with Raise/Lower Pedestals L-PED1-XX – Single pedestal L-PED2-XX – Double pedestal L-PED3-XX – Triple pedestal L-PED4-XX – Quadruple pedestal Accessories PFP-1-B-FXX-CPN5692 – Single gang faceplate PFP-2-B-FXX-CPN5692 – Dual gang faceplate

For the latest information, availability and model numbers, please contact the local Lutron office.

## Energi TriPak<sub>®</sub> — Concept drawings

### Public bathroom - switching, 1 zone

Energy-saving strategies: Occupancy/vacancy sensing





PowPak® relay module with Softswitch®



Radio Powr Savr™ occupancy/vacancy sensor (corner-mount)

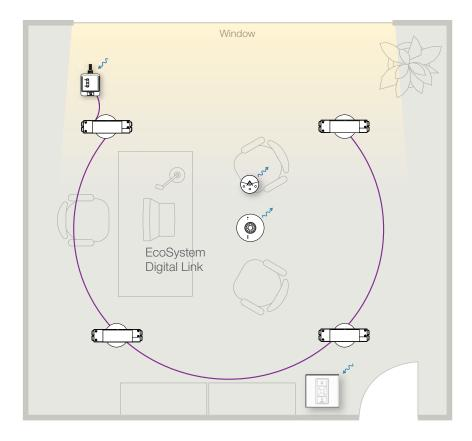


Radio Powr Savr occupancy/vacancy sensor (ceiling-mount)

## Energi TriPak<sub>®</sub> — Concept drawings

### Private office - dimming, 1 zone

**Energy-saving strategies:** Occupancy/vacancy sensing, daylight harvesting, personal control, high-end trim





PowPak<sub>®</sub> dimming module with Ecosystem



Pico<sub>®</sub> wireless control



EcoSystem<sub>®</sub> 5-Series LED driver



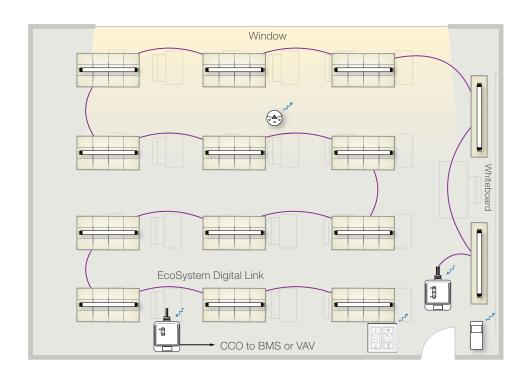
Radio Powr Savr™ occupancy/vacancy sensor (ceiling-mount)



Radio Powr Savr daylight sensor

### Classroom – dimming, 2 zones

**Energy-saving strategies:** Occupancy/vacancy sensing, daylight harvesting, personal control and high-end trim





Pico wireless controls



PowPak contact closure output module



PowPak dimming module with EcoSystem



Radio Powr Savr daylight sensor



EcoSystem H-Series digital ballast

Radio Powr Savr occupancy/vacancy sensor (corner-mount)

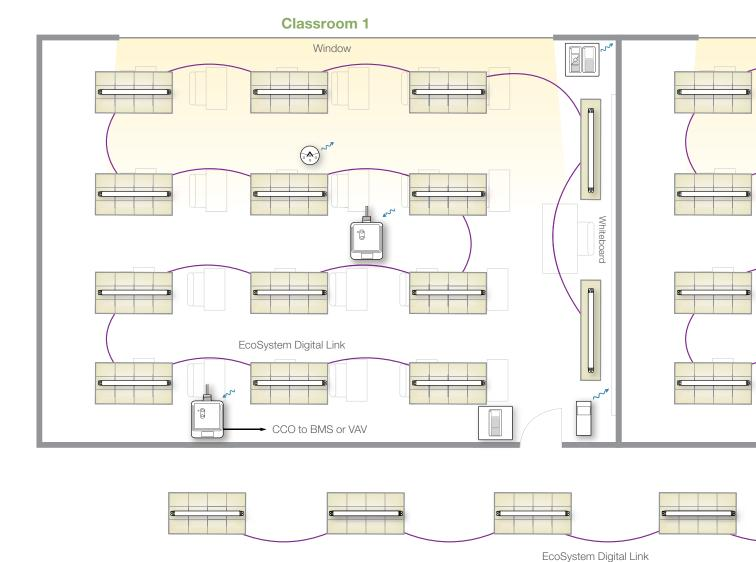
. ۳

## Energi TriPak<sub>®</sub> — Concept drawings

### School: Classroom/hallway - dimming, 4 zones

Classroom energy-saving strategies: Occupancy/vacancy sensing, daylight harvesting, personal control and high-end trim

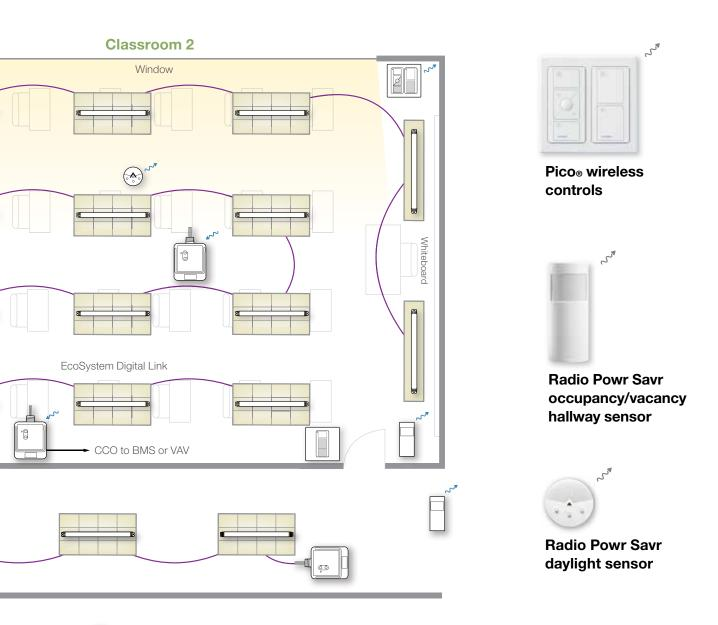
Hallway energy-saving strategies: Occupancy/vacancy sensing, and high-end trim



**Note:** The occupancy sensors in the classroom also communicate with the hallway PowPak, ensuring that the corridor lighting remains on when the classrooms are in use.



PowPak<sub>®</sub> contact closure output module





PowPak dimming module with EcoSystem

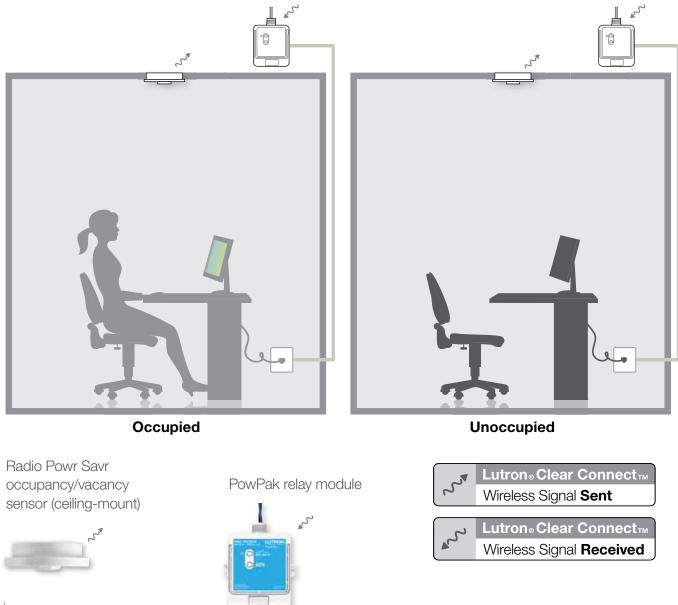


EcoSystem<sub>®</sub> H-Series digital ballast

## Energi TriPak<sub>®</sub> — How it works

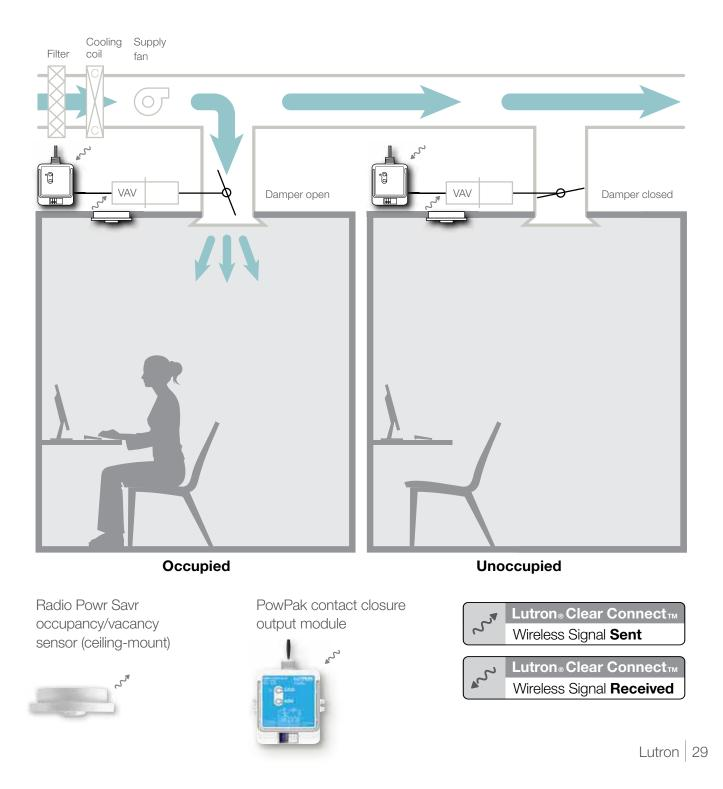
### Plug load control by switching receptacles

Plug loads, such as task lighting, computer monitors and printers, account for 10–15% of commercial energy usage<sup>1</sup>. By utilising the PowPak® relay module and a Radio Powr Savrm occupancy/vacancy sensor to switch receptacles, energy savings can be obtained. The occupancy/vacancy sensor communicates room occupancy wirelessly to the relay module. Based on the occupancy status received, the relay module switches the power on or off to the receptacles, reducing the amount of energy consumed.



### Variable Air Volume (VAV) integration

In response to information received from Radio Powr Savr<sub>TM</sub> occupancy/vacancy sensor, the PowPak<sub>®</sub> contact closure output module communicates room occupancy to the VAV terminal unit. By not heating or cooling an unoccupied room, the electricity consumed by the HVAC system can be reduced.

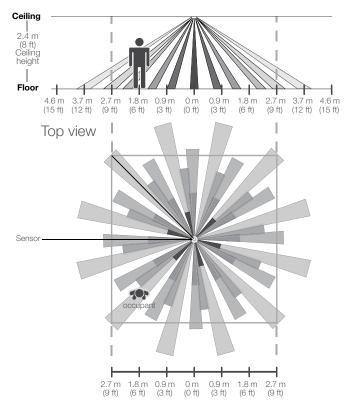


## Energi TriPak<sub>®</sub> — Sensor coverage diagrams

### Ceiling-mount, 360°

#### Coverage varies by ceiling height

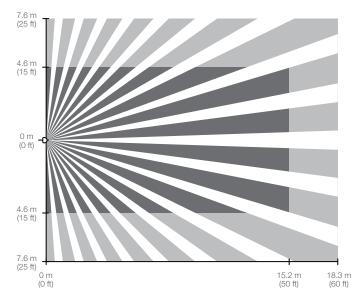
Floor view



### Wall-mount\*, 180°

#### 139 m<sup>2</sup> (1,500 ft<sup>2</sup>) – minor motion ; 278.7 m<sup>2</sup> (3,000 ft<sup>2</sup>) – major motion

Top view



#### Key:



Minor motions

Major motion

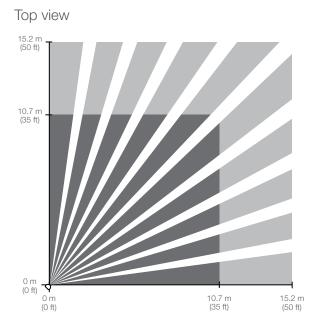
#### Ceiling-mount sensor coverage chart (for sensor mounted in center of room)

Ceiling height	Max. room dimensions for complete floor coverage	Radius of coverage at floor
2.4 m (8 ft)	5.5 x 5.5 m (18 x 18 ft)	4.0 m (13 ft)
2.7 m (9 ft)	6.1 x 6.1 m (20 x 20 ft)	4.4 m (14.5 ft)
3.0 m (10 ft)	6.7 x 6.7 m (22 x 22 ft)	4.9 m (16 ft)
3.7 m** (12 ft)	7.9 x 7.9 m (26 x 26 ft)	5.8 m (19 ft)

Sensor mounting shown at 2.1 m (7 ft) mounting height should be between 1.6 and 2.4 m (6 and 8 ft) 3.7 m (12 ft) is the maximum mounting height allowed

### Corner-mount\*, 90°

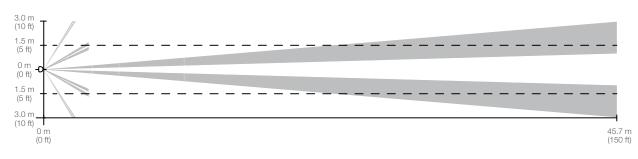
113.8 m<sup>2</sup> (1,225 ft<sup>2</sup>) – minor motion; 232.3 m<sup>2</sup> (2,500 ft<sup>2</sup>) – major motion



### Hallway\*, long narrow field of view

#### Coverage varies by hallway width and length

Top view



#### Hallway sensor maximum recommended length chart (sensor centered within hallway)

Width of hallway

Length of hallway

1.6 m or less (6 ft)	15.2 m (50 ft)
2.4 m (8 ft)	30.5 m (100 ft)
3.0 m or more (10 ft)	45.7 m (150 ft)

## Energi TriPak®

### Ordering information

Model number	Description	List Price (US)
PowPak <sub>®</sub> relay module		
RMQ-5R-DV-B	5 A general purpose switch	89.00
RMQ-16R-DV-B	16 A general purpose switch	109.00
RMQ-5RCC01-DV-B	5 A general purpose switch with (1) contact closure output	99.00
RMQ-16RCCO1-DV-B	16 A general purpose switch with (1) contact closure output	119.00
PowPak dimming module	e with EcoSystem®	
RMQ-ECO32-DV-B	Controls up to 32 EcoSystem H-Series ballasts, Hi-lume A-Series LED drivers and/or EcoSystem 5-Series LED driver	s 170.00
PowPak CCO module		
RMQ-CCO1-24-B	(1) contact closure output	89.00
PowPak Stairwell Fixture		
FXSW12814HDU51Q	1 lamp, T5 28 W stairwell fixture (not including lamp)	390.00
FXSW22814HDU51Q	2 lamp, T5 28 W stairwell fixture (not including lamp)	390.00
FXSW15414HDU51Q	1 lamp, T5 54 W stairwell fixture (not including lamp)	390.00
FXSW25414HDU51Q	2 lamp, T5 54 W stairwell fixture (not including lamp)	390.00
Radio Powr Savrm occup	ancy/vacancy sensors <sup>2</sup>	
LRF7-OCR2B-P-WH	Ceiling-mount, 360° field of view, occupancy/vacancy senso	r 85.00
LRF7-OWLB-P-WH	Wall-mount, 180° field of view, occupancy/vacancy sensor	85.00
LRF7-OKLB-P-WH	Corner-mount, 90° field of view, occupancy/vacancy sensor	85.00
Radio Powr Savr daylight	sensor	
LRF7-DCRB-WH	Ceiling-mount daylight sensor	120.00

Model number	Description	List Price (US)
Pico® wireless controls		
PQ-2B-MXX-L01	2 Button	56.00
PQ-2BRL-MXX-L01	2 Button with Raise/Lower	56.00
PQ-3B-MXX-L01	3 Button	56.00
PQ-3BRL-MXX-L01	3 Button with Raise/Lower	56.00
Accessories		
L-PED1-XX	Pico wireless control single pedestal	60.00
L-PED2-XX	Pico wireless control double pedestal	80.00
L-PED3-XX	Pico wireless control triple pedestal	100.00
L-PED4-XX	Pico wireless control quadruple pedestal	120.00
PFP-1-B-FXX-CPN5692	Single gang faceplate, non-metal-finish	24.00
PFP-2-B-FXX-CPN5692	Dual gang faceplate, non-metal-finish	44.00

XX in the model number represents colour/finish code: Pico wireless controls matte colours — WH = white, BL = Black Pedestal gloss colours — WH = white, BL = Black

Faceplate colours and metal finishes:

**Colours:** AW = Artic White, MN = Midnite

Metal finishes: BN = Bright Nickel, SN = Satin Nickel, BB = Bright Brass, SB = Satin Brass

### Sources

- 1 Compared with manual (non-automated) controls, up to 60% lighting energy savings is possible on projects that utilize all of the lighting control strategies (occupancy sensing, high-end trim, personal control and daylight harvesting). Actual energy savings may vary, depending on prior occupant usage, among other factors.
- 2 Source: Bertoldi, P. et al. 2012. Energy Efficiency Status Report 2012. Joint Research Centre.
- 3 Lutron study based on reduction in heating (base 60°F) and cooling (base 55°F) degree days with a 2°F thermostat setback and 60% space vacancy. EnergyPlus modeling simulations were conducted and predicted similar savings.
- 4 Light Right Consortium. 2003. "Lighting Quality & Office Worker Productivity," Research Study, Albany, N.Y.

#### WORLDWIDE HEADQUARTERS

Lutron Electronics Co., Inc. 7200 Suter Road Coopersburg, PA 18036-1299 USA Toll-free: 1 888 LUTRON1 TEL: +1 610 282 3800 FAX: +1 610 282 1243 intsales@lutron.com

#### EUROPEAN HEADQUARTERS

Lutron EA Ltd. 6 Sovereign Close London, E1W 3JF UK FREEPHONE: 0800 282 107 TEL: +44 (0)20 7702 0657 FAX: +44 (0)20 7480 6899 lutronlondon@lutron.com

#### ASIAN HEADQUARTERS

Lutron GL Ltd. #07-03 Tower Fifteen 15 Hoe Chiang Road Singapore 089316 TEL: +65 6220 4666 FAX: +65 6220 4333 lutronsea@lutron.com

#### INTERNATIONAL OFFICES

Brazil: São Paulo TEL: +55 11 4327 3800

China: Beijing TEL: +86 10 5877 1818

**China: Guangzhou** TEL: +86 20 2885 8812

**China: Hong Kong** TEL: +852 2104 7733

China: Shanghai TEL: +86 21 6165 0990

Colombia: Bogotá informacion@lutron.com France: Paris TEL: +33 1 56 59 16 64 Germany: Berlin TEL: +49 (0)30 971045-90

India: Bangalore TEL: +91 80 4030 0485

India: Mumbai TEL: +91 22 4070 0867

India: Delhi TEL: +91 124 471 1900

Italy: Milan FREEPHONE: 800 979 208 **Japan: Tokyo** TEL: +81 3 5575 8411

Saudi Arabia: Riyadh TEL: +966 (1) 462 8000

**Spain: Barcelona** TEL: +34 93 222 11 80

**Spain: Madrid** TEL: +34 91 567 84 79

**UAE: Dubai** TEL: +971 4 299 1224





www.lutron.com/energitripak